
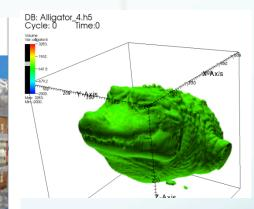
Implementing a Visualization Course into High School Curricula

By Christopher J. Hynes, Ph.D.



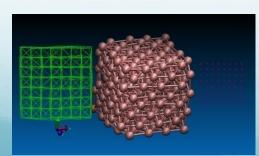


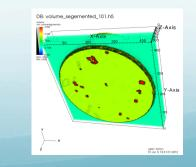




Keep pace with the times:

- Ph.D. in 1991, Analytical Chemistry, Oklahoma State University
- Teaching 20+ years at various colleges, universities, and Math & Science high schools
- Lots of changes:
 - Teaching methodologies (clickers, ebooks, applet demos)
 - Instrumentation (improved, smaller, cost, new varieties)
 - Sub-disciplines (Nano-technology, Computational Chemistry)
 - "Emerging" skill set: Visualization, HPC
- Our Science curricula is due for an update. Why not spice up traditional courses or add a new elective involving visualization?





Implementing Visualization into High School Curricula?


- LA-SiGMA summer 2011, molecular dynamics/visualization (LAAMPS¹, VMD²)
- LA-SiGMA summer 2012, visualization software
- Unique opportunity to create a cross-disciplinary course bringing together Visual Art, Science, and Computer Science
- Louisiana School for Math, Science and the Arts³ high aptitude and motivated students, 25% (on average) accepted to Top 40 colleges⁴
- Accelerate through traditional course offerings, leaving them with opportunities to take specialized Electives in their academic interest:
 - Digital Media I & II, Molecular & Cellular Bio, Botany, Organic, Biochemistry, Astronomy, Quantum Mechanics, Python, JAVA, Mobile App Development
 - Time is right to add Intro to Visualization

Objectives:

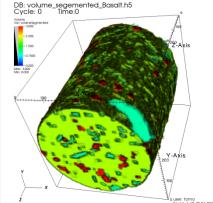
- Create a 1 semester Visualization course, "Introduction to Visualization" using Dr. Butler's CHEM 4581 as a "starting point"
- Icing on the cake use iBook authoring⁵ and present it in an iBook format
- Truly amazing allow the iBook to have access to a computer cluster on the back end
- Peer-peer instruction/collaboration


LASiGMA "research":

- Learning as much as I can about visualization: software, files, rendition types
- What works, what doesn't, advantages/ disadvantages, complementary
- Presenting it in a teachable format





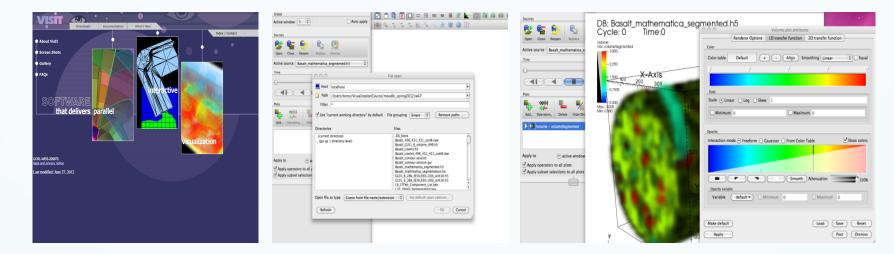




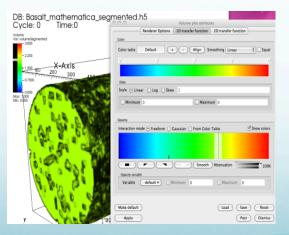
ImageJ⁶ (freeware) Mathematica⁷ (\$\$\$) Vislt⁸ (freeware)

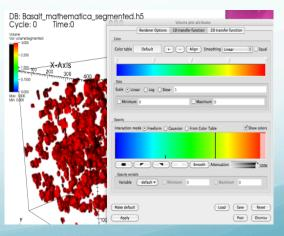
VMD² (freeware)

Example of Instruction sequence for Vislt⁸:



|)B: Basalt_mathematica_segm Cycle: 0 Time:0 | O O Volume plot attributes | | | | | | |
|--|---|---------------|-------------------------|---------------|------------|---------------------|-----------|
| | Rent | Serer Options | 1D transfer function 20 | | 2D transfe | D transfer function | |
| Volme | Rendering Method | | | | | | |
| | Splatting | | Traz | sfer function | ⊙ 1D (| 20 | |
| | Sampling Sample data onto regular grid | | | | | | |
| The 100 200 300 400 | Number of samples | 5000000 | | Number of | slices | 200 | |
| | Samples per ray | 500 | | Sampling ra | ite | 3.00 | |
| | Compact support variable | | | default | | fault | ۳) |
| | Methods | | | | | | |
| | Gradient method O Centered differences O Sobel | | | | | | |
| An 10 - 22 | Sampling method Rasterization Kernel Based | | | | | | |
| 00 | Smoothing | | | | | | |
| | Smooth Data | | | | | | |
| | Low gradient lighting | | | | | | |
| | Reduction factor | | | | | | |
| | Misc | | | | | | |
| | Legend | ✓ Lighting | | | | | |
| | | | | | | | |
| | Make default | | | | Load | Save (| Reset |
| Y TION | Apply | | | | | Post | Dismiss) |





Future Work:

- Continue developing "detailed" teaching sequences
- Continue with i-book authoring
- Add more data files e.g. Astronomy, Anatomy, 4-D?
- Incorporate Blender⁹ ? (freeware)
- Pursue I-Corps grant¹⁰? NSF funded program to help bring an idea or process to commercialization. Uniqueness of visualization "course" via iBook with a HPC cluster on the back end?

Acknowledgements:

- Dr. Les Butler (mentor) ideas, words of wisdom, patience
- DJ Pleshinger & Jacob McDaniel iBook authoring and tutorial
- Southern University
- Louisiana State University
- LA-SiGMA supported by the National Science Foundation under the NSF EPSCoR Cooperative Agreement No. EPS-1003897 with additional support from the Louisiana Board of Regents





References:

- 1) http://lammps.sandia.gov/
- 2) http://www.ks.uiuc.edu/Research/vmd/
- 3) http://www.lsmsa.edu
- 4) http://colleges.usnews.rankingsandreviews.com/best-colleges/rankings/nationaluniversities/data
- 5) http://www.apple.com/ibooks-author/
- 6) http://rsbweb.nih.gov/ij/
- 7) http://www.wolfram.com/mathematica/
- 8) https://wci.llnl.gov/codes/visit/
- 9) http://www.blender.org/
- 10) http://www.nsf.gov/news/special_reports/i-corps/